

Optimization of Gold Nanoparticles as a Multifunctional Drug Delivery System for Chemotherapy

Angelie Matar¹, Arunendra Saha-Ray², Dr. Marie-Christine Daniel²

¹Department of Chemistry, Louisiana State University, 232 Choppin Hall, Baton Rouge, LA 70803

²Department of Chemistry and Biochemistry, University of Maryland Baltimore County, 1000 Hilltop Cir, Baltimore, MD 21250

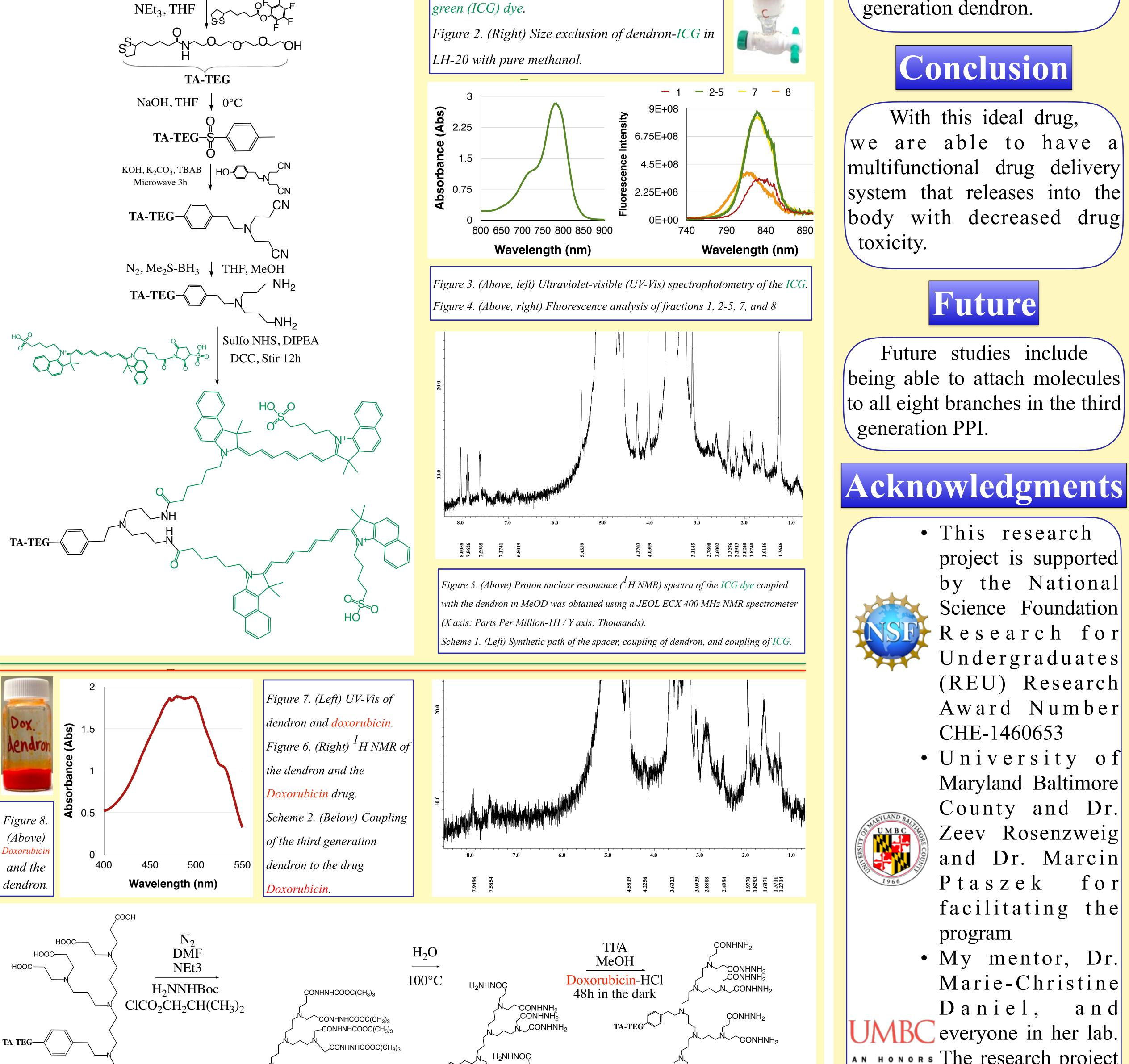
Abstract	Methods			Results
The development of a gold nanoparticle (GNP) cored dendron as a drug deliver system can help people advance towards a better treatment of chemotherapy. The	$HO - O - O - OH$ $NaOH, TsCl \downarrow THF (0^{\circ}C, 2h)$ $- \int_{O} S - O - OH$ $Acetone, NaN_3 \downarrow H_2O, Reflux 24h$ $HO - O - N_3$			In this study, we have functionalized the first generation dendron with near infrared fluorescence marker.
problem with the current	THF, PPh ₃ \downarrow N ₂ , Stir 2h HO \sim O \sim O \sim NH ₂	Figure 1. (Above) Fractions from the size exclusionof the first generation dendron with indocyanine		We have also attached Doxorubicin to a third

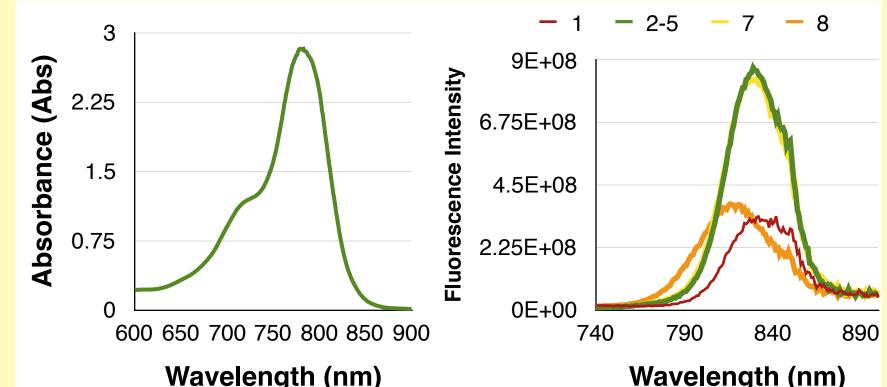
application of the medicine is that it affects the whole human body, not just the tumor area. With the information collected in this research, we aim to eliminate the preexisting problem of excessive drug toxicity in the body and enhance targeting efficiency. By using these nanoparticles, we have found a way to get the drug into the body with enhanced permeability and retention (EPR) effect which provides passive targeting. Furthermore, through active targeting, the nanocarriers are able to attach to the cell and release the drug into the nucleus.

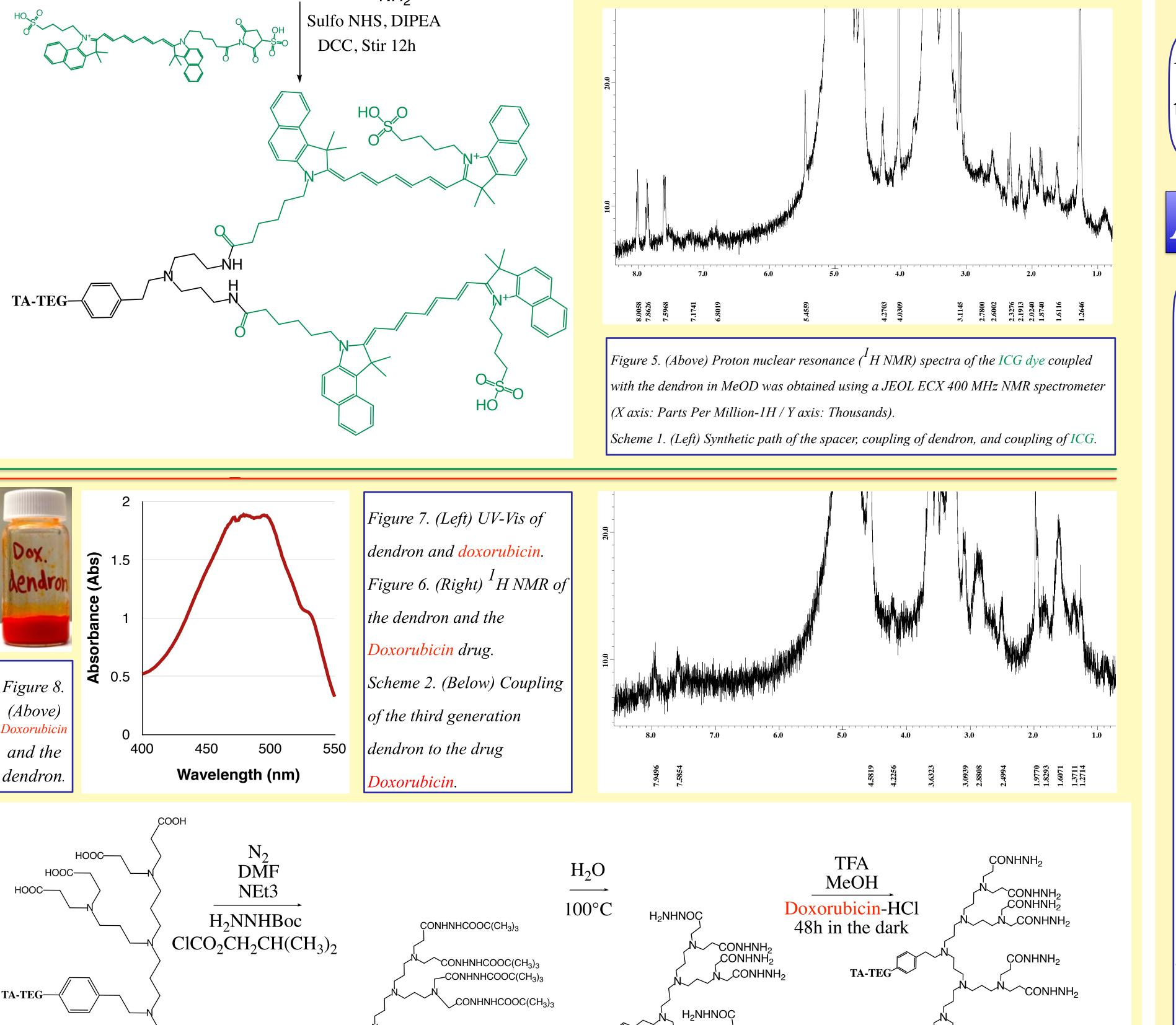
Introduction

The design of this drug is a GNP core coupled with spacers and dendrons around the surface that have multifunctional uses on their termini. The dendron is a first generation poly(propylene imine) (PPI) dendron with a phenolic focal point, and the spacer is a tetraethylene glycol (TEG) molecule that is connected at that focal point of the PPI dendron. With this model, we have multiple branches around the core that are made in a very limited amount of steps, and we can organize the distribution of different functions on the molecule connected to each branch. This makes the targeting to the tumor more efficient, makes multimodal imaging easier, and increases the amount of drug molecules attached. Chemotherapeutic

Drug D







generation dendron.

Conclusion

With this ideal drug, we are able to have a multifunctional drug delivery system that releases into the body with decreased drug toxicity.

Future

Future studies include being able to attach molecules to all eight branches in the third generation PPI.

• This research project is supported by the National Science Foundation Research for Undergraduates (REU) Research Award Number CHE-1460653 • University of Maryland Baltimore County and Dr. Zeev Rosenzweig and Dr. Marcin P t a s z e k for facilitating the program • My mentor, Dr. Marie-Christine Daniel, and [JMBC everyone in her lab.] AN HONORS The research project

